PRI-SC[®] SULFIDE, PHOSPHORUS AND UV FOULING IMPROVEMENTS AT RALEIGH, NC

Paris Neofotistos^{1*}, George Deshinsky¹, T.J. Lynch², Tim Keene²

¹US Peroxide, LLC ²City of Raleigh Public Utilities Department, Neuse River Wastewater Treatment Plant *parisn@h2o2.com

ABSTRACT

The City of Raleigh has been using ferrous sulfate (FeSO4) for years in their collection system for hydrogen sulfide and plant phosphorus control. Several years ago the Neuse River wastewater treatment plant upgraded their ultraviolet disinfection (UV) system to a higher intensity lamp technology. Although the UV system was equipped with mechanical wipers, manual cleaning by plant personnel was required due to the elevated iron levels carrying over to the disinfection stage coupled with the lamp sleeve's higher temperature. In 2008, the City of Raleigh implemented Peroxide Regenerated Iron Sulfide Control (PRI-SC[®]) as a means to improve collection system sulfide control and maintain plant phosphorus removal while reducing the amount of iron salts in the collection system. PRI-SC[®] chemical savings were found to be \$80,300 per year. Manual UV sleeve cleaning frequency was reduced from 2 weeks to 2 months, saving 32 man hours per cleaning or \$25,600 per year.

KEYWORDS: Hydrogen Sulfide, PRI-SC[®], Hydrogen Peroxide, Iron Salts, Alum, Odor Control, Phosphorus, Ultraviolet Disinfection

INTRODUCTION

The City of Raleigh Neuse River Wastewater Treatment Plant (Neuse River WWTP) is a tertiary wastewater treatment facility serving the City of Raleigh and surrounding communities. Its capacity is $157.7 \text{ m}^3/\text{min}$ (60 MGD) and it is treating an average of approximately 96.5 m³/min (36.7 MGD). Although the Neuse River WWTP is mainly surrounded by farmland and is fairly isolated from the community, the influent structure is near a neighborhood and odors at the plant are a concern. Figure 1 shows an aerial photo of the facility largely surrounded by farmland and identifies the raw influent chamber where the twin 1.83 m (72") diameter gravity lines enter the plant. These two 1.83 m gravity lines originate approximately 8 km (5 miles) upstream at the Walnut Creek Lift Station (WCLS).

The City of Raleigh has been adding FeSO4 for years at three locations upstream of the WCLS in order to control odors and corrosion in the areas upstream of the WCLS through to the Neuse River WWTP. The FeSO4 addition also provides phosphorus control at the Neuse River WWTP (Gutierrez, Park, Sharma and Yuan, 2010). A simplified collection system schematic identifying FeSO4 feed locations is shown in Figure 2.



Figure 1. City of Raleigh Neuse River WWTP

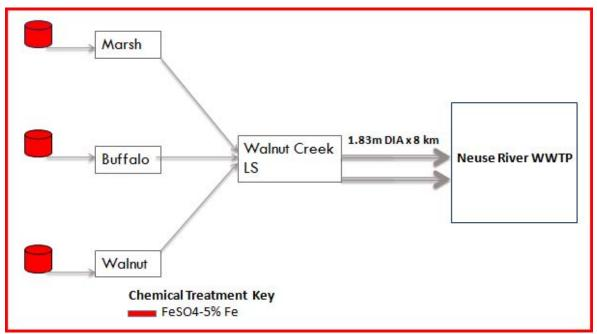


Figure 2. Simplified Collection System Schematic with FeSO4 Feed Sites

WEFTEC 2010

The Neuse River WWTP upgraded their ultraviolet disinfection system to a higher intensity lamp technology several years ago. Although the UV system was equipped with mechanical wipers, manual cleaning by plant personnel was required due to the elevated iron levels carrying over to the disinfection stage coupled with the higher temperature of the lamp sleeves in the new system. Although fouling rates cannot be directly correlated to iron concentrations alone (Sehnaoui and Gehr, 2001), iron is still a part of the matrix of fouling materials. Heat from the UV lamps, also known as thermally-enhanced precipitation, increases the fouling rate of UV sleeves with iron being one of the predominant cations along with calcium and aluminum (Lin, Johnston and Blatchley III, 1999). The plant reduced collection system iron feed and implemented alum at the plant for phosphorus removal as a means to reduce manual UV system cleaning frequency. This had limited success but resulted in some increased levels of hydrogen sulfide in the collection system.

METHODOLOGY

In September 2008 the City of Raleigh contracted with US Peroxide (US Peroxide, LLC, Atlanta, Georgia, USA) to evaluate PRI-SC[®] technology (Walton, Velasco and Ratledge, 2003) as a way to improve upon the existing odor and phosphorus control program with the objective of also reducing manual UV sleeve cleaning frequency. US Peroxide provided the hydrogen peroxide, double walled chemical storage, dosing equipment, remote telemetry monitoring, data collection, dose rate adjustment, applications support and reporting. The City of Raleigh maintained their existing FeSO4 sites, plant alum feed and collected data for raw and final phosphorus levels as required per their NPDES permit. The PRI-SC[®] technology was implemented by adding H2O2 at the WCLS to regenerate FeSO4 fed from three upstream locations as shown in Figure 3.

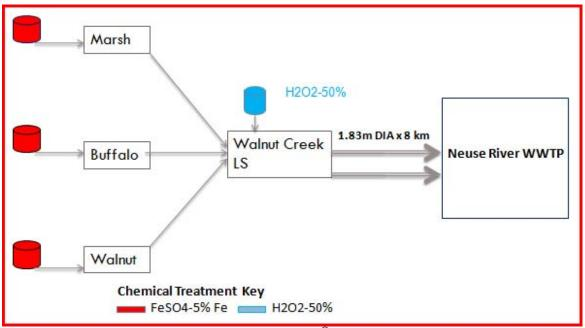


Figure 3. Simplified Collection System PRI-SC[®] Schematic

WEFTEC 2010

The PRI-SC[®] process is a patented technology that combines the use of iron salts (either FeCl2, FeCl3 or FeSO4) and hydrogen peroxide or other oxidant in a unique fashion, whereby an iron salt is added as the primary sulfide control agent in the upper reaches of the collection system, and hydrogen peroxide is added at specific points downstream to "regenerate" the spent iron (FeS). The regeneration step effectively oxidizes the sulfide to elemental sulfur and in the process "frees up" the iron for subsequent sulfide and phosphorus control further downstream. PRI-SC[®] was chosen because it is a proven technology for long duration sulfide control (Walton, Nguyen and Hetherington, 2005; Neofotistos, Szczucki and Chau, 2006; Lynne, Grubb, Welle and Hausauer, 2009) that did not require a wholesale change of the City of Raleigh's existing approach.

The H2O2 storage and dosing system was located at the WCLS at the base of the Archimedes screws as shown in Figure 4. The H2O2 was injected into the distribution channel feeding the



Figure 4. Hydrogen Peroxide System Installation at Walnut Creek Lift Station

bar screens located at the base of the Archimedes screws. The wastewater retention time is less than one minute from the H2O2 injection point to the top of the Archimedes screws.

The sampling locations used to compare the effectiveness of PRI-SC[®] versus the existing program are shown in Table 1. The goal was to provide equal or better performance for both

Sampling Location	Time Frame	Analyses
Walnut Creek LS – Base of	Throughout	Total & Diss. Sulfide,
Archimedes screws	Demonstration	pH, temp.,Fe
Walnut Creek LS - Top of	Throughout	Vapor H2S
Archimedes screws	Demonstration	
Neuse River WWTP Raw	Throughout	Total & Diss. Sulfide,
Influent Chamber		pH, temp., Fe, Vapor H2S
		nz3
Neuse River WWTP – Plant to	Throughout	Phosphorus
Perform	Demonstration	
(Inlet and Outlet Phosphorus		
Levels)		

sulfide control and phosphorus control at an equal or lower cost and to observe any changes in the UV sleeve fouling rates. The sampling methods used during the evaluation period are outlined in Table 2. Liquid grab samples were taken on a regular basis throughout the test period. Vapor phase sulfide (H2S) readings were continuously logged every five minutes using Odalogs.

Table 2. Sampling Methods			
Liquid Grab Samples	Procedure		
Total Sulfide	Std. Methods 4500 -S ²⁻ D. Methylene Blue (LaMotte drop count kit)		
Dissolved Sulfide	Std. Methods 4500 -S ²⁻ D. Methylene Blue (LaMotte drop count kit)		
	using pre-flocculation to remove insoluble sulfides		
pH	Combination glass electrode		
Temperature	NIST calibrated thermometer		
Total Iron	Std. Methods 3500-Fe D. Phenanthroline (Hach colorimeter)		
Ferrous Iron	Std. Methods 3500-Fe D. Phenanthroline (Hach colorimeter)		
	without hydroxylamine reduction step		
Residual H2O2	DPD redox test strips (EM Quant)		
Phosphorus	Acid Persulfate Digestion Method (Hach Method 8190)		
Vapor Samples	Procedure		
H2S, ppm	App-Tek Odalog (monitor/datalogger)		

Table 2. Sampling Methods

A number of dosing scenarios were tested during the demonstration period. The scenarios tested included:

- 1. Baseline testing at existing FeSO4 and alum feed rates.
- 2. PRI-SC[®] dose scenarios with existing FeSO4 feed rates and H2O2 dosing at WCLS with Neuse River WWTP alum dose rates reduced based on plant phosphorus levels.
- 3. PRI-SC[®] dose scenarios with reduced FeSO4 feed rates and H2O2 dosing at WCLS with Neuse River WWTP alum dose rates adjusted based on plant phosphorus levels.

Detailed dose rates of FeSO4 and H2O2 in liters per day (LPD) are outlined in Table 3.

Table 3. Fes	SO4 and H2	O2 Dose Ra	tes Tested
--------------	------------	------------	------------

Treatment Condition	Date	H2O2(LPD)	FeSO4 (LPD)
Baseline 2008	1/1-8/31	0	7297 (Avg.)
Baseline	9/3-9/19	0	6404
PRI-SC [®] 1	9/19-9/24	749	6404
PRI-SC [®] 2	9/25-10/22	662	6404
PRI-SC [®] 3	10/22-10/31	662	4481
PRI-SC [®] 4	11/1-12/31	568	2214
PRI-SC® 2009	1/1-8/31	450 (Avg.)	2214 (Avg.)

RESULTS

Demonstration Period

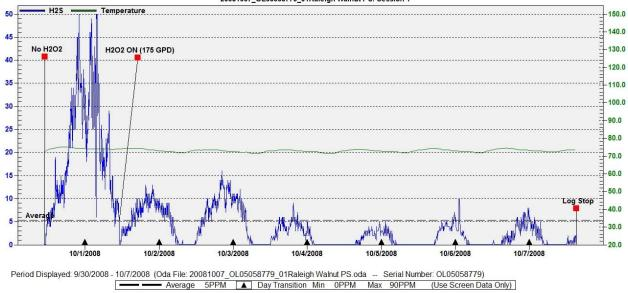
The demonstration period started in September 2008 and went through December 2008. A summary of the total sulfide (TS) and dissolved sulfide (DS) results at both the WCLS and the Neuse River WWTP Raw Influent (NRRI) are shown in Table 4.

Treatment Condition	Date	H2O2 (LPD)	FeSO4 (LPD)	WCLS Avg. Sulfide (mg/L) TS / DS	NRRI Avg. Sulfide (mg/L) TS / DS
Baseline	9/3-9/19	0	6404	1.0/0.5	1.9/1.0
PRI-SC [®] 1	9/19-9/24	749	6404	0.3 / 0.1	1.3/0.3
PRI-SC [®] 2	9/25-10/22	662	6404	0.4/<0.1	1.7/0.6
PRI-SC [®] 3	10/22-10/31	662	4481	0.3 / 0.3	1.1 / 0.5
PRI-SC®4	11/1-12/31	568	2214	0.1/<0.1	0.4 / 0.2

Table 4. Demonstration Period Liquid Sulfide Data

Baseline data was collected prior to the demonstration period and for several weeks in September 2008. Baseline FeSO4 feed rates in September 2008 were 6404 LPD (1692 GPD) dosed at a constant rate over 24 hours. This level was a little lower than the prior 8 months average of 7297 LPD (1928 GPD). Baseline total and dissolved sulfide at the WCLS averaged 1.0 mg/L and 0.5 mg/L respectively. Baseline total and dissolved sulfide at the NRRI averaged 1.9 mg/L and 1.0 mg/L respectively. The dissolved sulfide is what was used for comparison purposes as this is the unbound portion that can be released into the gaseous phase under turbulent conditions.

The initial PRI-SC[®] test scenarios (PRI-SC[®] 1 & 2) were at the baseline collection system FeSO4 feed rate (6404 LPD) with the addition of H2O2 at WCLS at a constant dose rate of 749 LPD (198 GPD) and then a subsequent profiled dose rate of 662 LPD (175 GPD). Under both PRI-SC[®] 1 & 2 rates, average dissolved sulfide levels at WCLS were reduced to 0.1 mg/L and below. The H2O2 PRI-SC[®] reaction time at WCLS is less than one minute, demonstrating the speed at which the catalytic oxidation of sulfide occurs. This is further demonstrated by observing the effect on the gaseous H2S levels at the top of the highly turbulent Archimedes screws in Figure 5. Figure 5 compares the gaseous H2S levels when the H2O2 was off (Baseline) for one day to the PRI-SC[®] 2 dose condition. Gaseous H2S levels were reduced from an average of 21 ppm with peaks of 90 ppm to an average of 3 ppm with peaks of 16 ppm. Dissolved sulfide levels at the NRRI at PRI-SC[®] 1 & 2 conditions were reduced to 0.3 mg/L and 0.6 mg/L respectively. A corresponding gaseous H2S reduction was seen in the Odalog files. Gaseous H2S levels were reduced from an average of 10 ppm with peaks of 45 ppm to an average of 1 ppm with peaks of 8 ppm.



Walnut Creek LS H2S 9/30-10/7, 2008 (Untreated vs 175 GPD H2O2) 20081007_OL05058779_01Raleigh Walnut PS: Session 1

Figure 5. Walnut Creek Lift Station Gaseous H2S Baseline versus PRI-SC[®] 2

PRI-SC[®] test condition 3 was at both reduced FeSO4 (4481 LPD) and H2O2 (662 LPD) feed rates as detailed in Table 3. Under this test condition, average dissolved sulfide levels at WCLS were reduced to 0.3 mg/L. Dissolved sulfide levels at the NRRI at PRI-SC[®] 3 condition were reduced to 0.5 mg/L. PRI-SC[®] test condition 4 was at further reduced FeSO4 (2214 LPD) and H2O2 (568 LPD) feed rates. Under this test condition, average dissolved sulfide levels at WCLS were reduced to less than 0.1 mg/L. Dissolved sulfide levels at the NRRI at PRI-SC[®] 4 condition was reduced to 0.2 mg/L. Some of the PRI-SC[®] 4 condition probably captured sulfide level reduction due to seasonal factors although the typical seasonal reductions in North Carolina are not as pronounced due to the warmer climate. From a sulfide odor control perspective, PRI-SC[®] provided better performance at both the WCLS and the Neuse River WWTP under all conditions tested during the demonstration period.

At the reduced FeSO4 feed rates, the plant was able to maintain phosphorus levels below their 2.0 mg/L NPDES permit limit with adjustments to the plant alum. Since it was demonstrated that PRI-SC[®] could reduce the FeSO4 feed rates significantly while providing equal or better performance for both hydrogen sulfide and phosphorus control, the City of Raleigh decided to move into an extended optimization period where the longer term performance and cost for hydrogen sulfide, phosphorus and UV sleeve fouling could be measured.

Extended Optimization Period

The Extended Optimization Period started in January 2009 and went until August 2009. The extended optimization period allowed for long, steady state operation of the PRI-SC[®] program. Goals of the extended optimization period were as follows:

- 1.Compare average phosphorus removal efficiency over the three seasons of the existing program versus the PRI-SC[®] program.
- 2.Compare hydrogen sulfide control at WCLS and the Neuse River WWTP over the three seasons with PRI-SC[®] versus the existing program.

- 3.Determine the UV sleeve manual cleaning frequency under the PRI-SC[®] program.
- 4.Compare the overall costs of the PRI-SC[®] program versus the existing program over the three seasons.

The average FeSO4 and alum feed rates from January 2008 through the end of August 2008 were 7297 LPD (1928 GPD) and 2048 LPD (541 GPD) respectively. The average FeSO4, H2O2 and alum feed rates from January 2009 through the end of August 2009 were 2214 LPD (585 GPD), 450 LPD (119 GPD) and 2198 LPD (581 GPD) respectively. The City of Raleigh had extensive influent and effluent phosphorus data collected as part of their NPDES permit requirements. This allowed for a detailed comparison of the FeSO4 and alum only program in 2008 versus the PRI-SC[®] and alum program in 2009. Table 5 details the influent and effluent phosphorus data from January through August 2008. Table 6 details the influent and effluent phosphorus levels averaged 6.47 mg/L and 1.24 mg/L respectively. This calculates to 80.8% removal efficiency with their FeSO4 and alum program. In the 2009 period, the influent and effluent phosphorus levels averaged 6.41 mg/L and 1.43 mg/L respectively. This calculates to 77.7% removal efficiency with the PRI-SC[®] and alum program could provide equivalent phosphorus removal efficiency with the reduced FeSO4 rates in the collection system and similar alum feed rates at the plant.

Month	Influent T-P (Avg. mg/L)	Effluent T-P (Avg. mg/L)	T-P Removed (Avg. %)
January	6.91	1.72	75.73
February	6.38	1.77	77.88
March	6.60	1.12	83.21
April	6.73	0.39	93.95
May	6.87	0.48	92.71
June	6.17	1.34	78.24
July	6.00	1.72	72.11
August	6.09	1.37	76.17
Average	6.47	1.24	80.83

Table 5 Neuse	River WWTF	Phosphorus Data	2008 FeSO4 an	d Alum Program
Table 3. Incuse		I nosphor us Data	1 2000 F COOT all	u Alum I I ugi am

Month	Influent T-P (Avg. mg/L)	Effluent T-P (Avg. mg/L)	T-P Removed (Avg. %)
January	6.91	1.58	76.34
February	7.51	1.42	81.32
March	6.44	0.98	84.80
April	5.90	0.88	85.15
May	5.60	1.97	65.64
June	5.69	1.95	63.80
July	6.94	1.67	75.97
August	6.75	1.03	83.69
Average	6.41	1.43	77.69

Hydrogen sulfide data collected throughout 2009 continued to demonstrate improved performance versus the FeSO4 only program in place in 2008. Table 7 shows the average liquid sulfide values over the January through August period in 2008 when the city was running FeSO4 only versus 2009 when PRI-SC[®] was operational. Dissolved sulfide data at the WCLS were

 Table 7. Extended Optimization Period Liquid Sulfide Data

Treatment Condition	Date	H2O2 (LPD)	FeSO4 (LPD)	WCLS Avg. Sulfide (mg/L) TS / DS	NRRI Avg. Sulfide (mg/L) TS / DS
Baseline	2008	0	7297	1.9/0.5	1.0/1.0
PRI-SC®	2009	450	2214	1.2/<0.1	0.5/0.3

reduced from an average of 0.5 mg/L to less than 0.1 mg/L. Dissolved sulfide data at the NRRI were reduced from an average of 1 mg/L to 0.3 mg/L. The data collected over the 2009 period plus the extensive data collected during the Demonstration Period showed that consistent improvements in hydrogen sulfide control could be achieved with the PRI-SC[®] program.

During the operation of the existing FeSO4 and alum program in 2008, it was estimated that the plant operators manually cleaned the UV lamp sleeves every two weeks. Each manual UV sleeve cleaning takes two operators two days to perform or 32 total man-hours. The cleaning process requires the operators to remove the UV lamp modules from the channel and to manually wipe each quartz sleeve in order to remove the deposits on the surface that can inhibit the disinfection performance of the system. During the 2009 PRI-SC[®] operation period, manual UV sleeve cleaning frequency was reduced from every two weeks to every two months. This 77% reduction in cleaning frequency correlates pretty closely to the 70% reduction in FeSO4 feed rate over the comparison period.

Operation over similar eight month periods in 2008 and 2009 allowed for a more accurate cost comparison between the existing program and PRI-SC[®]. Day to day fluctuations and one-time events spread out over three seasons were not expected to materially impact the cost analysis. Table 8 has the average daily feed rates of H2O2, FeSO4 and alum over the January to August comparison periods with the average daily cost calculated for both conditions. The daily cost

Tuble of Entended of			iou cost compu			
	Condition	Period	H2O2 (LPD)	FeSO4 (LPD)	Alum (LPD)	Cost/day (\$)
	Baseline	2008	0	7297	2048	2344
	PRI-SC [®]	2009	450	2214	2198	2124

Table 8. Extended Optimization Period Cost Comparison

savings were calculated to be \$220 per day or \$80,300 per year. The PRI-SC[®] program reduced the number of UV sleeve cleanings from 26 per year down to 6 per year. This resulted in a savings of 640 man-hours per year or approximately \$25,600 per City of Raleigh calculations. Total annual savings by implementing PRI-SC[®] long-term are estimated to be \$105,900.

DISCUSSION

FeSO4 feed rates in the collection system were reduced by 70% on average, which led to a reduction in UV sleeve manual cleaning frequency of 77%. Although the literature suggests that UV sleeve fouling rates cannot be directly correlated to iron concentrations alone, in this particular instance they correlated closely. Each wastewater treatment plant is unique in the wastewater make-up, process equipment and process configuration. Depending on the set-up, iron may be more or less likely to carry over into the disinfection stage. In the case of the Neuse River WWTP, the initial iron concentration of 3.2 mg/L entering the plant may have been high enough to allow a portion of it to make it past both the primary clarifiers and the aeration basins. The primary clarifiers will typically remove a large portion of the spent iron with the aeration basins taking care of the rest by converting both the spent iron and any free iron into ferric. The majority of the ferric in an aeration basin will bind with orthophosphate or organic material and find its way into the waste activated sludge. 2009 PRI-SC[®] iron concentrations entering the Neuse River WWTP were 1.0 mg/L. Assuming similar percent removal of the iron through the combined plant process steps would result in the reduced fouling rates observed during the extended demonstration period.

WEFTEC 2010

The regeneration of iron at the WCLS allowed for similar levels of phosphorus removal at the Neuse River WWTP with a minimal 7% increase in alum feed rates. This demonstrates that the regenerated iron is providing similar phosphorus control benefit at the Neuse River WWTP versus the previous program dosing FeSO4 only at much higher rates. As discussed in the previous paragraph, a majority of the spent iron entering the Neuse River WWTP settles out in the primary clarifiers and will not carry over into the aeration basins where it can be converted to ferric and remove phosphorus. Therefore, for phosphorus removal what is important is how much free iron is carried over into the aeration basins. Based on the phosphorus removal results during the extended demonstration period, the amount of free iron provided to the aeration basins was similar for both the FeSO4 only program and PRI-SC[®]. This finding supports the proposition that regenerated Fe from PRI-SC[®] is available for phosphorus control as well as for sulfide control.

CONCLUSIONS

When compared to the FeSO4 program alone, PRI-SC[®] was able to provide improved hydrogen sulfide control at both the WCLS and the Neuse River WWTP. Even though the FeSO4 levels were reduced by 70% in the collection system, equivalent levels of phosphorus removal were achieved at the Neuse River WWTP with similar levels of alum feed. By reducing the amount of iron entering the Neuse River WWTP, UV sleeve fouling rates were significantly reduced, resulting in 77% fewer manual sleeve cleanings per year. By implementing PRI-SC[®], the City of Raleigh achieved annual chemical cost savings of \$80,300 plus an additional \$25,600 per year in labor savings from the reduced frequency of manual UV sleeve cleanings. The City of Raleigh continues to utilize PRI-SC[®] in their collection system. The PRI-SC[®] program has allowed the city to address both collection system and treatment plant issues in a more holistic manner.

In the future, further work may be done to better quantify the iron concentrations at each stage throughout the Neuse River WWTP. This would allow for confirmation of the free iron concentration entering the aeration basins for phosphorus removal and the iron levels carrying over into the UV disinfection process.

REFERENCES

- Gutierrez, O.; Park, D.; Sharma, K.R., and Yuan, Z. (2010) Iron Salts Dosage for Sulfide Control in Sewers Induces Chemical Phosphorus Removal During Wastewater Treatment. Water Research 44 (2010) pp 3467-3475
- Sehnaoui, K.; Gehr, R. (2001) Fouling of UV lamp sleeves: Exploring inconsistencies in the role of iron. First International Congress on UV Technologies, June 2001, pp. 19.
- Lin, L.; Johnston, C.T.; Blatchley III, E.R. (1999) Inorganic Fouling At Quartz: Water Interfaces in Ultraviolet Photoreactors-I. Chemical Characterization. Wat. Res. Vol. 33, No. 15, pp. 3321-3329

- Walton, J.R.; Velasco, M.S.; Ratledge, E. (2003) Peroxide Regenerated Iron-Sulfide Control (PRI-SC)TM: Integrating Collection System Sulfide Control With Enhanced Primary Clarification By Adding Iron Salts And Hydrogen Peroxide. Proceedings of the Water Environment Federation Technical Exhibition and Conference [CD-ROM]. Alexandria, Virginia
- Walton, J.R.; Nguyen, L.; Hetherington, M. (2005) Oxidative Regeneration of Iron For Treatment Plant Purposes. Proceedings of the Water Environment Federation Technical Exhibition and Conference [CD-ROM]. Alexandria, Virginia
- Neofotistos, P.; Szczucki, C.; Chau, V. (2006) The Use Of Peroxide Regenerated Iron-Sulfide Control (PRI-SC)[™] For Long Duration Collection System Sulfide Control At The Regional Municipality Of York. Proceedings of the Water Environment Association of Ontario Technical Symposium and OPCEA Exhibition [CD-ROM]. Milton, Ontario, Canada
- Lynne, S.N.; Grubb, B.P.; Welle, T.J.; Hausauer, J.A. (2009) Case Study Fargo, North Dakota: Hydrogen Peroxide for Regeneration of Ferrous Chloride, an Innovative Approach to Hydrogen Sulfide Control. Proceedings of the Water Environment Federation Technical Exhibition and Conference [CD-ROM]. Alexandria, Virginia